SPINSO'



Standard edition

TimeTracker

manage timesheet & approvals



Monthview Timesheet (Trial Edition)

Step by step guide to monthview timesheet in TimeTracker Standard.



1 INDEX

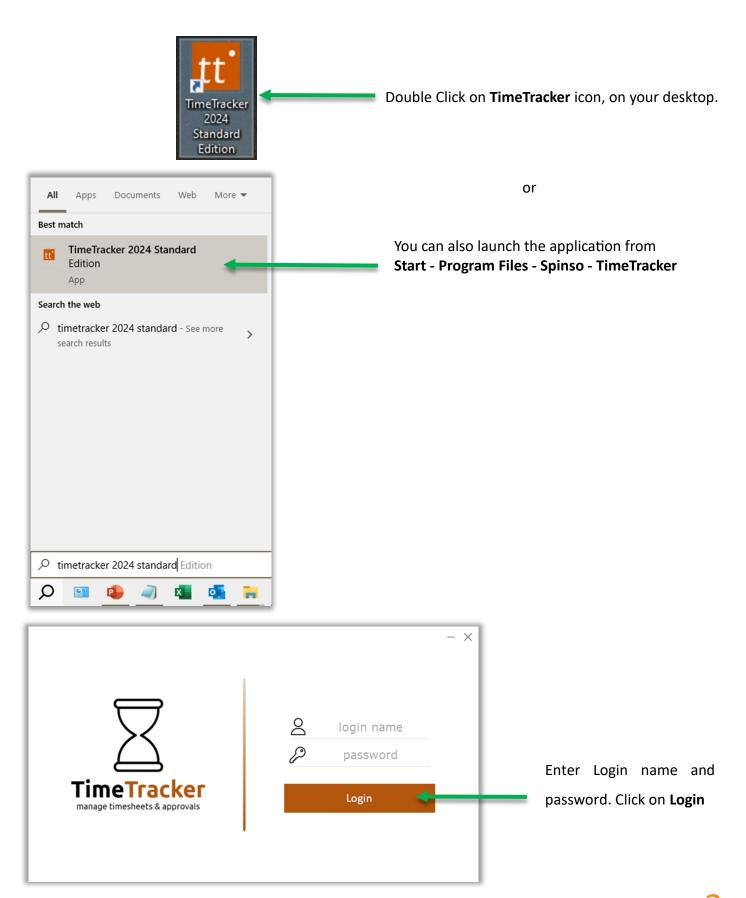
Steps

1. Index	Pg 2
2. Login	Pg 3
3. Go To Monthview Screen	Pg 4
4. Monthview	Pg 6



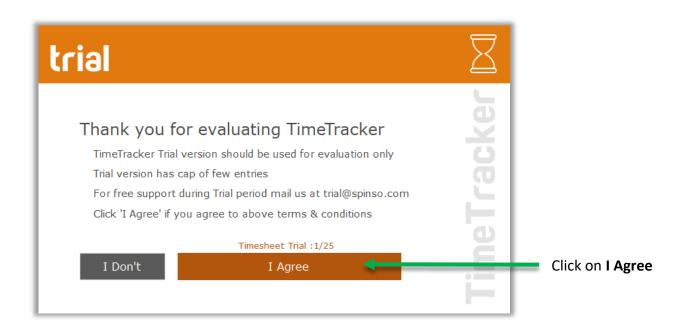
2

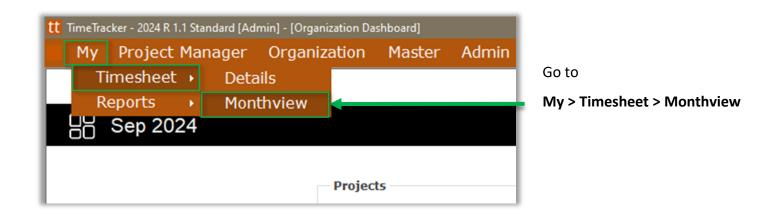
LOGIN





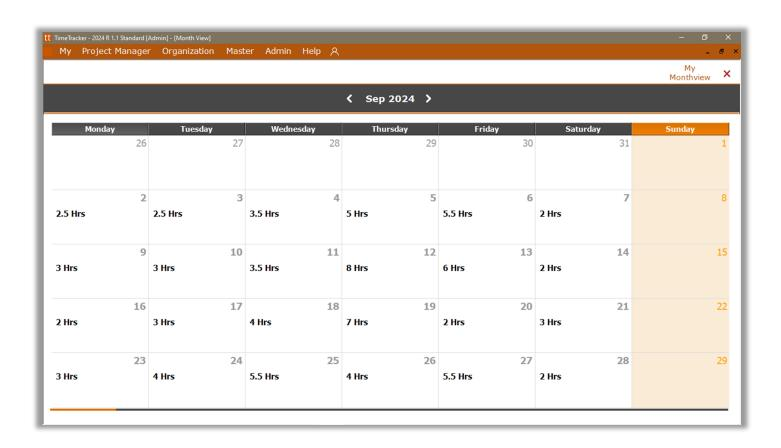
Go to Monthview screen







Monthview Screen

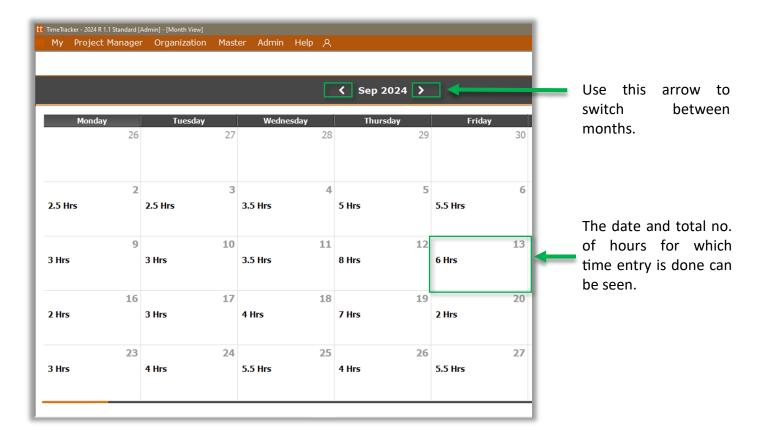


Monthview helps to view time entry of a month and also navigate to the timesheet details screen of a specific date with just a click.



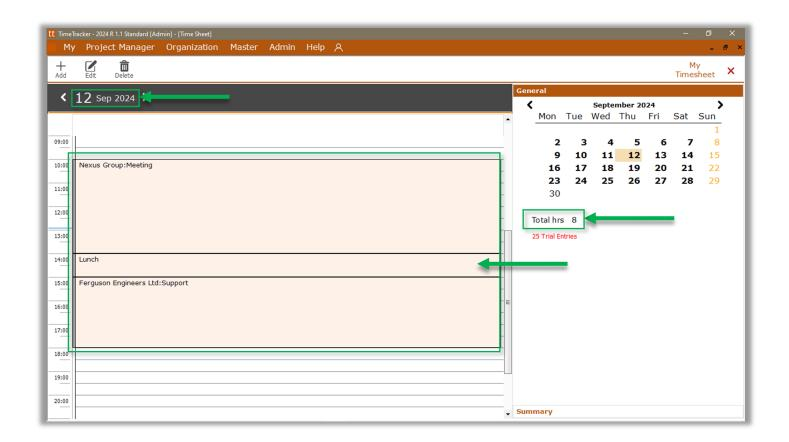
4

Monthview



TimeTracker - 2024 R 1.1 Standard [Admin] - [Month View] Sep 2024 > 2.5 Hrs 2.5 Hrs 3.5 Hrs 5 Hrs 5.5 12 3 Hrs 3 Hrs 3.5 Hrs 8 Hrs 16 **17** 2 Hrs 3 Hrs 7 Hrs 2 Hr 4 Hrs 3 Hrs 5.5 Hrs 5.5 4 Hrs 4 Hrs

Click on the box to view details.
Here, timesheet details screen of
12th September 2024 will open.



SPINSO'

Thank you

We hope this was helpful. Kindly Call us or WhatsApp +91.99 201 401 00 for any queries.

We recommend you to see our **How to view report** Help file Next.

For more info visit: https://www.spinso.com