

## **SPINSO**





#### Renew a Contract

Renew a contract with just a few clicks in ServiceDesk Lite.



# 1 INDEX

### Steps


1. Index	Pg 2
2. Login	Pg 3
3 Renew Contract	Dσ /1



# **LOGIN**



Double Click on **ServiceDesk** icon, on your desktop.

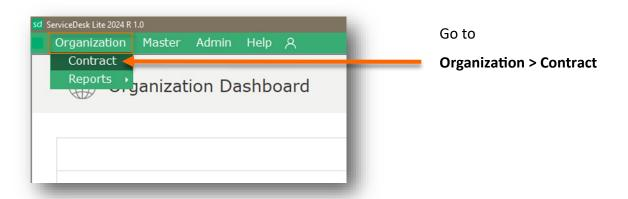


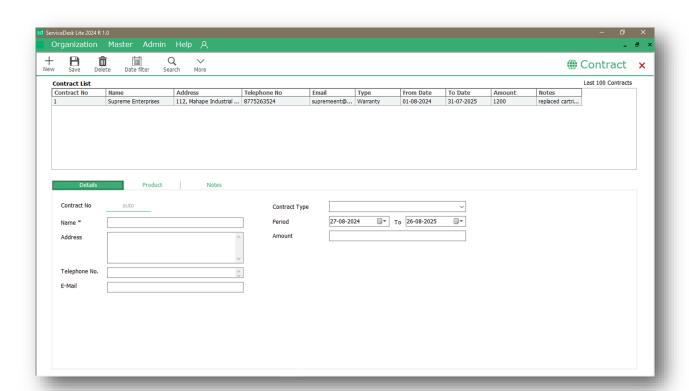
Enter Login name and password Click on Login



## 3

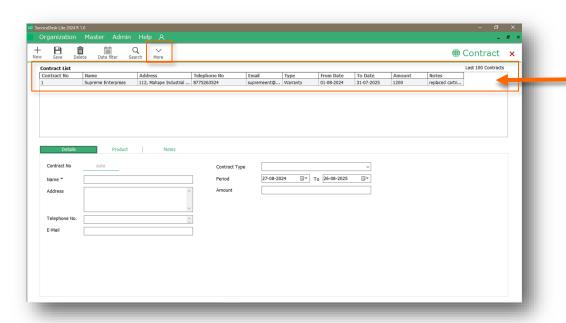
### **Renew Contract**



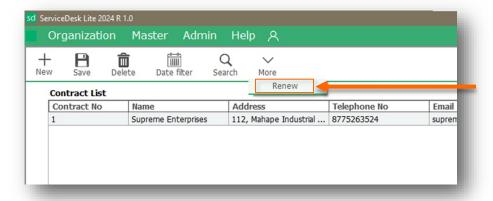


You can view the contract list here.





To renew contract, select the record to renew from the list, then Click on **More**.

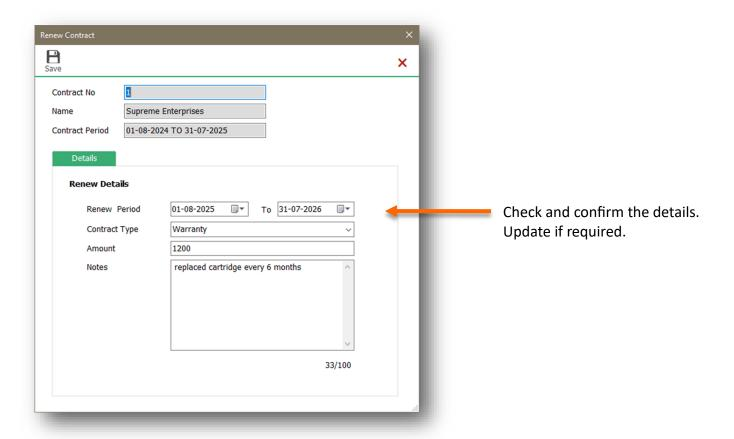


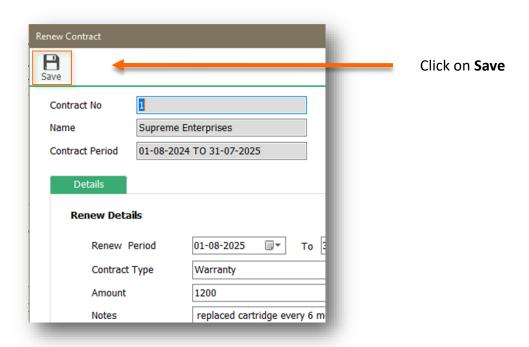
Click on

More > Renew

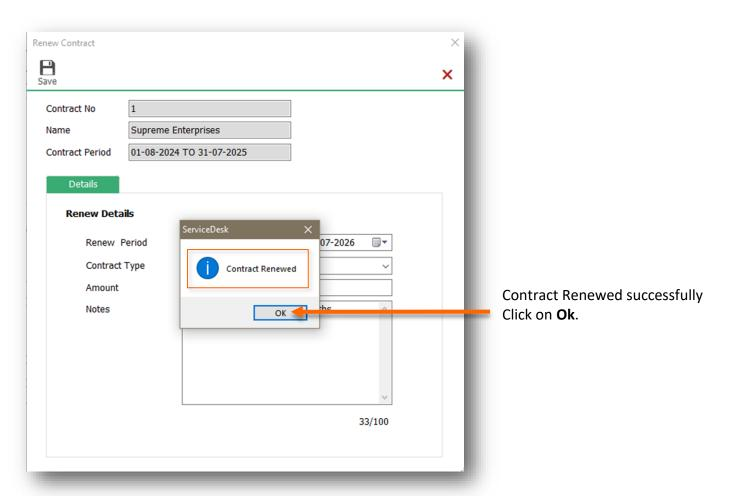
Renew contract screen will open

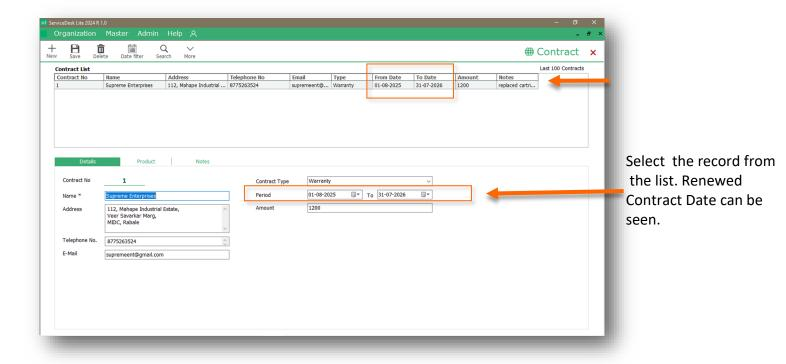














### Congratulations

You have successfully renewed a contract in ServiceDesk with just a few clicks.

## SPINSO'

# Thank you

### For more information

Kindly Call us or WhatsApp +91.99 201 401 00 for any queries.

For more info visit: <a href="mailto:spinso.com">spinso.com</a>

#### **Next step**



#### **Reports**

how to view reports in ServiceDesk Lite

SD Lite How-To-View-Report.pdf

# SPINSO

25
years in business

### Other software products



#### SalesTracker

manage leads & follow-ups



#### **TimeTracker**

manage timesheet & approvals



#### ComplaintTracker

manage customer complaints



#### QuotationTracker

create professional quotation

### **SPINSO**

601, Odyssey IT Park, Road No 9, Wagle Estate, Near Old Passport Office, Thane 400 604. Maharashtra, INDIA 91.99 201 401 00

sales@spinso.com www.SPINSO.in