spinso





Admin Task
Change password, Backup etc.

A Data Creation

1. Control Panel	3
a. Currency	4
b. Branding	5
c. Backup	6
d User Credentials	-

1

Control Panel

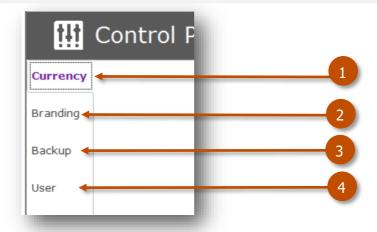
Control Panel enables you to configure your application settings like

- Currency symbol
- Add your company's branding image in the User Interface splash screen
- Database backup settings
- Change user password



Go to following menu **Admin- Settings- Control Panel**

Application Settings that can be changed from Control panel

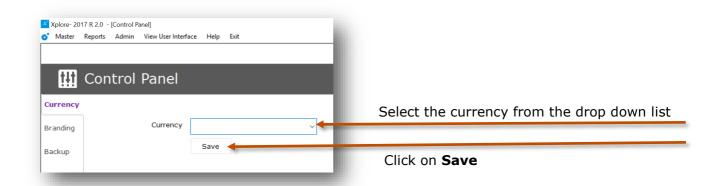


- 1. Currency
- 2. Branding
- 3. Backup Path
- 4. User Password

1.a Currency

The currency symbol would be displayed in User Interface for Product Browsing You can select the currency symbol from the list.

If your currency symbol is not available in the list, simply type the symbol in the dropdown box and save the details.





Note

you can also type your currency if this is not available in the list

1.b Branding

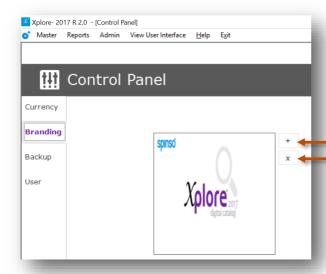
You can add your company's branding image in the splash screens.

For example your company's logo or any other image related to branding. Branding splash screen appears when the customer/user logs off or logs on to the User Interface



Note

Branding is disabled in trial version



Click on + button to add the image

Click on **x** button to remove the image

1.c Backup

Here you can set the system data backup path.

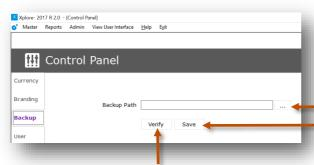
You can take the backup from admin login from following menu

Admin - Data - Backup



Note

- folder would be created for month and year, under which backup file (.bup) will be created EG. June2017
- Backup file would be a full backup of data and images
- We recommend to store backup in separate folder other than c: drive. In case if the disk is formatted it can be easily retrieved.



You can select the path by clicking on ... Browse button or pasting the path

Click on **Save** button to set the path

Click on Verify button to check path



Note

We recommend you to verify the path first before saving

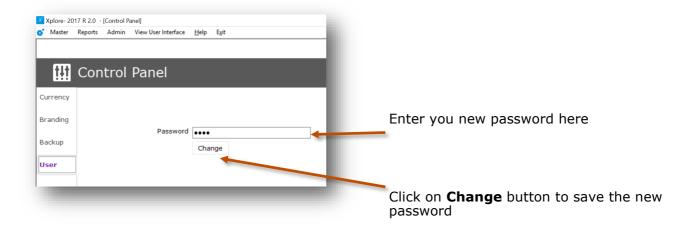
Option to take the backup



To take backup go to the following menu Admin—Data—Backup

1.d User - Change password

The application has a default user "admin". The user id of the application cannot be changed. However you can reset/change the password.



Other software's

EQMS

Sales CRM

Manage your leads in 3 easy steps Leads, Follow up & closure

TimeTrocker'

Project Timesheet

Manage employee timesheet, project cost, expense, holiday & leave tracking

servicedesk

Service Management software

Manage service contracts & customer complaints

Organizer[®]

No. 1 Software for Air-Conditioner Dealer

Manage inventory, billing, payment, card & complaints



Spectrum Info Solutions 26 , Sylvester House - B, D'Souza Wadi, Thane (W) - 400 604. Maharashtra, INDIA